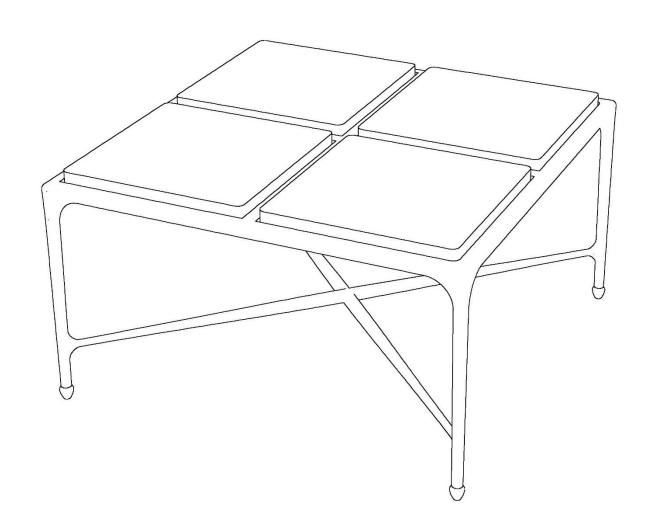


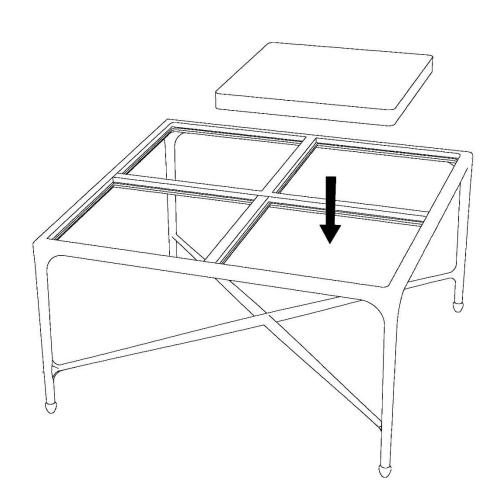
SAGE LIVING HOME & DÉCOR PRIVATE LTD

FORGED ICE SLATE COFFEE TABLE

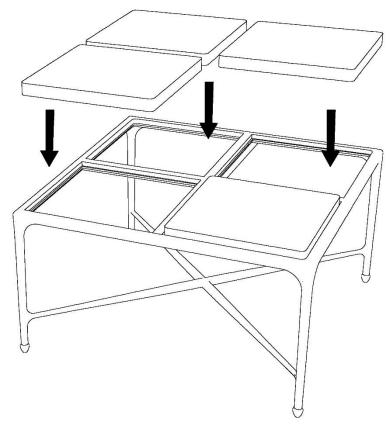


ASSEMBLY INSTRUCTIONS

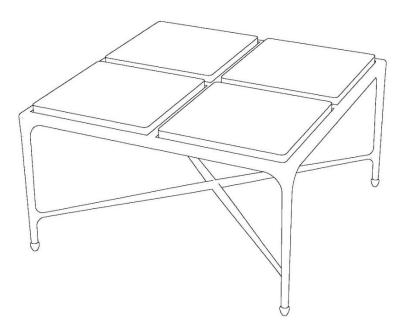
- *Do not dispose of any packaging or contents of the shipping carton until assembly is completed to avoid any accidentally discarding small parts or hardware.
- * For safety and ease of assembly, installation is recommended with the help of two people.
- * Keep the parts on a carpet/ bubble wrap/ soft cloth while assembling to avoid scratches.
- * Kindly keep any sharp surfaces or objects away from the assembly area such that they do not scratch or damage the product.
- * Assemble in a clean area.
- * Kindly use gloves while assembling.
- **STEP 1:-** Unpack the glass top from the box.
- **STEP 2:-** Carefully lift the glass and place it inside one of the four frames of the table.



STEP 3:- Similarly install the other three glass blocks.



STEP 4:- Forged Ice Slate Coffee Table is ready to use.



NOTE: Sage Living will not cover any damages that occur during installation.